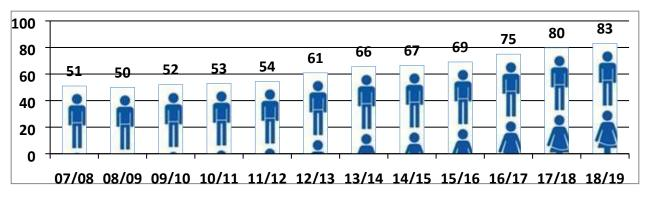
# CORPORATE PARENTING BOARD PERFORMANCE REPORT, SEPT 2018

# **ACTIVITY FOR CHILDREN LOOKED AFTER AND CARE LEAVERS**

### NUMBER OF CHILDREN LOOKED AFTER

- As at the end of April 2018 there were 2,059 children looked after in Lancashire.
- For every **10,000** children and young people in Lancashire, **83.1** are currently looked after.
- The current number of children looked after remains is higher than the previous month, and is much higher than 12 months ago (Aug 2017 **1917**).
- There are **more** children looked after in Lancashire than in England where **62** out of 10,000 are currently looked after and more than in Lancashire's statistical neighbours (**65.5** out of 10,000).
- There are **less** children looked after in Lancashire than the North West (**86** out of 10,000).

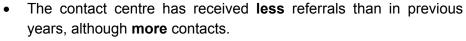


#### COMMENTS:

- ❖ There have been big increases in the number of looked after children over the last two years. The rate further increased in 2017/18 to 80 per 10,000 and is still increasing in 2018/19.
- Lancashire's number of children looked after is higher than that of Lancashire's statistical neighbours and the national average but lower than the average of other North West local authorities.
- Lancashire's statistical neighbours are Bury, Calderdale, Derbyshire, Kent, Northamptonshire, Nottinghamshire, Sefton, Staffordshire, Stockport and Stockton-on-Tees.

### **SERVICE ACTIVITY**

Service activity helps to explain the rise in the number of children looked after in Lancashire:





- A referral is information received regarding a child that is deemed to require social care involvement. A contact is any information received that doesn't lead to a referral.
- The social work teams have moved from initial and core assessments to a new single assessment from 1<sup>st</sup> April 2014.

		Previous	Current			
		TTCVIOUS	Performance			
	14/15	15/16	17/18	2018/19 (YTD Ave.)		
Contacts per month	1575	1788	1831	1944	2183	
Referrals per month	868	958	826 861		1045	
Single Assessment	1089	1253	1205	1278	1482	
started per month	1069	1233	1203	12/0	1402	

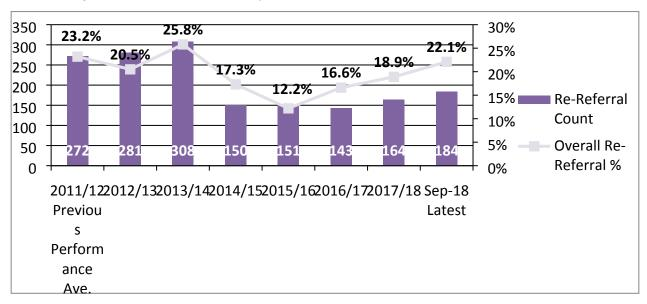
## COMMENTS:

- Since the introduction of the Multi-Agency Safeguarding Hub (MASH) in April 2013, a large number of contacts from the Police have been passed to MASH rather than going through Care Connect.
- ❖ From 1<sup>st</sup> April 2014, contacts and referrals were counted differently hence the number of contacts are not comparable to previous years.
- ❖ From 1<sup>st</sup> April 2014 initial and core assessments were discontinued and the new single assessment was introduced. Latest 2017/18 information shows 1278 assessments were started per month, the highest average number per month since moving to the single assessment.
- ❖ Latest average assessments started per month (1482) are higher than the monthly average experienced in 2017/18 (1278).
- ❖ Referrals per month increased in 2018/19, with an average of 1045 referrals per month compared with 826 in 2016/17.

# RE-REFERRAL RATE

A number of referrals that the authority receives are re-referrals; that is a child or young person has been referred to Children's Social Care once and is being referred again.

- Re-referral rates have historically declined which was considered good performance
- Average re-referral rate for 2017/18 increased to almost 19 re-referrals out of each 100 referrals received and has further increased in 2018/19, with current year to date figures showing 22 re-referrals out of every 100 referrals received.



# COMMENTS:

- ❖ The re-referral rate has been calculated differently since LCS went live in 2014/15 hence the large decrease.
- ❖ The re-referrals rate for referrals that led to a single assessment was 20.4% in April 2018 which is an increase on the 2016/17 average rate. April 2017 shows 17.5% re-referrals.

## STABILITY OF PLACEMENTS OF CLA: Number of Moves

How many children looked after moved placement twice during the past year:



- Out of 100 children looked after, Lancashire targets to have less than 10 children looked after having to move twice or more during the year.
- Latest information for August 2018 shows that 10 out of 100 children looked after have moved twice or more which is poor performance and higher than our target of less than 10.
- This is worse than 17/18 performance of **7.9%** and currently the worst performance seen so far since data began being collected in 13/14.

Previous Performance					Current Performance	Target	Performance	
13/14	14/15	15/16	16/17	17/18	August 18		Direction?	
9.6%	6.8%	5.4%	7.7%	7.9%	10.0%	9.5%	<u> </u>	
7	7	7	7	7	7	×	8	

### COMMENTS:

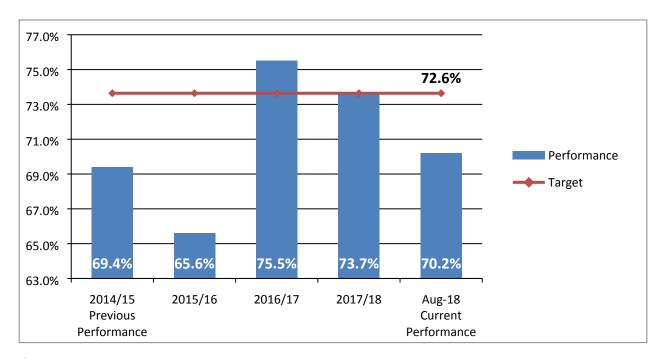
- Performance has started to decline since April-18 which had just under 8 children that had to move twice or more within the year. The stability of placements has been decreasing month on month to current data in August, with July showing 9.7%, 0.3% lower than our current performance of 10.0%.
- ❖ Lancashire has carried out good placement stability work through research projects and improved processes, which has resulted in better performance and improved stability.
- Young people would like to see more research and reasons into what causes placement moves.
- ❖ Young people feel that placements could be better researched to suit the needs of the young person which may reduce moves.
- Young people are happy that the figure is low and that the target has been met, however they would like current performance to further improve.

### STABILITY OF PLACEMENTS OF CLA: LENGTH OF PLACEMENTS

How many children looked after have been in their current placement for at least 2 years:

- Out of 100 children looked after, Lancashire targets to have more than 72 children looked after settled at least two years in their current placement.
- August 2018 information shows that just over 70 out of 100 children looked are in a long and stable placement, which is under our target and poor performance. Placement stability has been decreasing since January-2018 which showed almost 75 out of 100 children looked after in a long and stable placement.

 Current performance is lower than 2017/18 performance (Almost 74 out of 100) and is now below target. Performance has been below target since July-2018 which showed 71 children looked after in a long and stable placement.



#### COMMENTS:

- Lancashire has carried out good work on placement stability through research projects and improved processes.
- This has historically resulted in better performance and improved stability for children looked after.
- Performance improved in 16/17, to 75.5% of CLA and remained above target in 17/18 with 73.7% currently stable, however recent data shows much lower performance, with only 70.2% stability currently.

### CHILDREN MISSING FROM CARE

Lancashire County Council and its partners are changing processes for children missing from care, and there will be a new protocol whereby young people are not reported missing straight away in case they are just running late. The Police will also now be able to change missing to absent on the young person's record.

Lancashire County Council worked with multiple agencies including Lancashire Police, to monitor the levels of children missing from care and the yearly breakdowns below are based on that information. However, as of 2016, Lancashire County Council are now solely using LCS to report missing figures and are no longer checking police lists, hence the breakdowns will not be provided for every category going forwards.

	2013/14	2014/15	2015/16	2016/17	2017/18	Q1 18/19
Lancashire CLA missing	355	361	166	155	401	92
Number CLA from other LAs missing	355	365	145	185	275	111

Children Missing within Lancashire boundaries	2456	2222	891	1148	1425	349
Other Children Missing	1338	742	-	-	-	-
Other Children known to Lancashire CSC	408	764	-	-	-	-

# COMMENT:

- ❖ Over the whole year, 22 out of 100 children looked after were reported missing in 2014/15, slightly less than the 24 out of 100 children in 13/14. The figure dropped to around 9 out of 100 in 15/16, with 11 out of 100 in 16/17. Data in 2017/18 showed an increase in children looked after reported missing, with 14 out of 100.
- ❖ The numbers represent the number of unique children looked after, and some children have multiple instances of going missing
- ❖ LINX have welcomed the changing protocols for children missing and feel this is good and that they are listened to, however are worried about those individuals that do actually go missing.

# **OUTCOMES FOR CHILDREN LOOKED AFTER**

Outcomes data from education is displayed by academic year rather than financial year.



#### **Educational Attainment of Children Looked After**

The key indicator used to measure attainment is the number of children and young people who get 5 GCSEs at grades A\* to C including English and Maths:

- Performance for 2014/15 has been published and performance increased to 14% from 8% the previous year.
- CLA attainment remains significantly lower than attainment for all children and young people
  of whom almost 6 out 10 achieve 5 GCSEs at A\*-C including English and Maths.

		Previo	us Perforr	mance	Current Performance	Target	Performance Direction?		
	11/12   12/13   13/14   14/15				15/16				
Lancs	12.8%	12.9%	8%	14%	18.5%	18.0%			
	7	⇒	7	7	7	<b>√</b>			
England	14.9%	15.5%	12%	13.8%	18.6%	Higher	8		

### COMMENT:

- ❖ In Lancashire, attainment at GCSE among the children looked after increased in 2014/15 with 14 out of 100 CLA achieving 5 A\*-C including English and Maths. Attainment further increased in 2015/16 with over 18 out of 100 CLA achieving 5 A\*-C including English and Maths.
- ❖ Across England in 2014/15, just under 14 per 100 children looked after achieved 5 A\*-C inc. English & Maths, slightly less than Lancashire's 14 per 100. Similarly, in 2015/16,

England's national figure shows only slightly better attainment, with 0.1% more CLA getting 5 A\*-C including English and Maths.

- The young people were shocked at these statistics and suggested the following reasons as to why this may be:
  - CLA are pulled out of lessons by social workers. Meetings may also run over and as such CLA are missing too much time from their lessons. One young person missed an exam due to this and did not receive an apology which upset them.
  - The young people suggested that if staff have to visit them whilst in school, to plan better in terms of meeting the young person on a break or at lunch time. It was also suggested that it may better suit the young person better to be removed from certain lessons if they are confident or feel that they're ahead within the lesson.
  - The stress of placement moves, which sometimes require a change in school, was also highlighted. Due to the nature of schools covering parts of the curriculum at different times of the year, those moving schools may miss vital parts of the syllabus.
  - Young people would like additional tutors to be made available in children's homes and for those children that are fostered. Looked after children should be entitled to additional support where school moves occur.
- ❖ Young people believe the target performance for CLA achieving 5 GCSEs at A\* C should be 100%. They feel that children undertaking other courses would mean that this wouldn't be attainable, therefore those completing other courses and qualifications should also be included.
  - Whilst the above is a good idea to include the results obtained by children undertaking alternative education, this performance indicator is calculated in this manner as it is a national indicator and all authorities are required to provide information on those achieving 5 GCSEs, including English and Maths.

### ATTENDANCE AT SCHOOL BY CHILDREN LOOKED AFTER

Attendance at school is expressed as a percentage of all possible school sessions attended by all children looked after:



- Attendance in primary school was above target in 2013/14 with all children looked after only missing 4 out of every 100 sessions in school
- Attendance in secondary school was better than last year, with all children looked after missing
   5 out of every 100 sessions possible in school.
- There are two sessions possible each school day; a morning session and an afternoon session. If a child is absent for a lesson in either they are deemed as absent.

	Previous Performance					Current Performance	Target	Above target?
	11/12	12/13	13/14 14/15 15/16		2016/17			
Primary	96.2%	97%	%   97.2%   97%   96.5%		96.3%	96.0%	<b>©</b>	
	7	7	7	7 7		7	7	
Secondary	94.3%	92%	95%	92.7%	91.9%	87.0%	96.0%	<u> </u>
	7	7	7	7	7	7	×	8

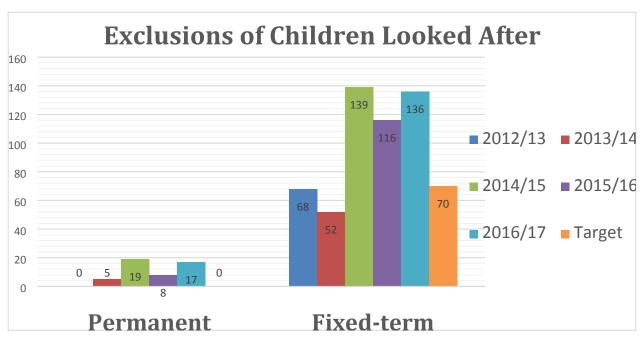
#### COMMENTS:

- Young people feel that the lower performance for secondary school pupils are a reflection of the increased age of these pupils and the free will exerted by those who are older leading them to miss school. The stress of placement moves and of being in care were also cited as reasons for non-attendance, particularly in those secondary school age children and young people.
- Young people feel that they should be able to choose what they do at school, for example, completing exams or doing practical courses and perhaps going to college earlier than usual to start these courses.
- ❖ Young people believe CLA could be marked as absent from a lesson if they are attending a CLA meeting instead, which is not necessarily the young person's fault. If the young person does not attend for the morning/afternoon, this would be classed as an absent, but potentially authorised, session.
- Young people feel that sometimes young people withdraw themselves from lessons if they are not able to cope and speak to their designated teacher or someone they feel comfortable talking to.

# EXCLUSIONS FROM SCHOOL OF CHILDREN LOOKED AFTER

Exclusions from school are included as a unique number of children looked after either permanently excluded or on fixed term exclusion:

The number of fixed term exclusions has increased in the 2016/17 period and does not meet
the target set by the Corporate Parenting Board. In addition to this, there were a number of
permanent exclusions within the last year which means the target of zero permanent
exclusions has also not been met.



## CHILDREN LOOKED AFTER IN YOUNG OFFENDER INSTITUTIONS OR SECURE UNITS

• There are a small number of children looked after placed in young offender institutions or secure units, **4** as at the end of August 2018.

- **3.1%** of eligible Lancashire CLA were known to the Youth Offending Team in Q1 2018/19 an improvement from **3.6%** in Q4 of 2017/18.
- Almost 1 in 4 of young people receiving YOT orders were looked after in Q4 2017/18, an increase of 1% from the previous quarter. Q1 of 2018/19 shows a reduction on this, with less than 1 in 5 young people receiving YOT orders being looked after, a reduction of 6.3% from Q4 of 2017/18.

# CHILDREN LOOKED AFTER WITH AN UP-TO-DATE HEALTH AND DENTAL ASSESSMENTS

- 87 out of 100 children looked after have an up-to-date health assessment (August 2018)
- This is a smaller percentage of up-to-date health assessments than the previous year (August 2017 - 94)
- 73 out of 100 children looked after have an up-to-date dental assessment (August 2017 92)
- After recovering from the initial low observed in March-18 (76 out of 100) to 83 out of 100 in May, numbers have dropped again. This is the lowest performance seen in this indicator in over a year.

## **COMMENTS:**

Lancashire is investing in the improvement of oral health through the Smile 4 Life campaign which has been running since 2010.



- This has been nationally acclaimed for its successes in raising awareness and improving oral health.
- Lancashire is currently focusing on improving the timeliness of health and dental assessments in partnership with health colleagues.
- ❖ Young people feel that they should be given a choice as to whether they want a health assessment or not. Young people should only be made to have one if there is a cause for concern. Young people feel health assessments should be different for each individual. Also, if a young person has a check up at the doctors, this should be counted as a health assessment.
- Young people also feel that health assessments need to be confidential as in the past some LINX members have had foster carers in the assessments which can be uncomfortable when they are being asked personal questions.

### **ADOPTION AND PERMANENCE**

### **ADOPTION ORDERS**

- **86** Children Looked After were adopted in **2017/18**, an increase from 73 in **2016/17**.
- The number of adoptions increased to **119** children looked after being adopted in **15/16**, similar to **14/15** performance of **121**, but much higher than in previous years.



## SPECIAL GUARDIANSHIP ORDER (SGO) OR RESIDENCE ORDERS (RO)

Special guardianship orders or residence orders are an alternative to adoption, but still provide children looked after with a permanent home:

- 123 looked after children were given a permanent home under special guardianship order during 17/18, down from 149 in 15/16, and 120 in 14/15, but an increase from the previous year's 98.
- 19 looked after children were given a permanent home under residence order during 17/18, an increase from 10 in 15/16 and 14/15 performance of 16 and similar to 2016/17 performance of 20.

# **OUTCOMES FOR CARE LEAVERS**

# CARE LEAVERS IN SUITABLE ACCOMMODATION (OLD NI 147)

Suitable accommodation is regarded as suitable if it provides safe, secure and affordable provision for young people. The percentage of care leavers at age 19 that are living in "suitable accommodation":



 As at the end of April 2018, out of 100 care leavers, almost 95 were considered to be in suitable accommodation

#### COMMENTS:

- ❖ Young people feel that the target should be 100% as everyone is entitled to be safe and secure. Young people wish to know where the others are residing to not meet this definition.
- Young people feel that when a young person leaves care, placement options should be available for the young person to consider, review and be approved before the change. Moreover, more support needs to be given around budgeting, as this could be lead to problems paying for rent. Young people think that all children looked after should be involved in this process.

### CARE LEAVERS IN EDUCATION, EMPLOYMENT OR TRAINING (OLD NI 148)

The percentage of care leavers at 19 who are engaged in education, training or employment:

- August 2018 data suggests half (49.7%) of Care Leavers were in education, training or employment.
- Nationally 89 out of 100 young people aged 16-24 are in education, training or employment (December 2017)

### COMMENTS:

- Latest performance suggests that almost half of all care leavers are in education, training or employment.
- ❖ Young people feel that this isn't good enough and more young people should be in education or training
- Young people feel that individuals, due to potentially poor school grades, need more apprenticeships and volunteering schemes to be accessible. Funding could be used as an early intervention to help young people with grades in the form of extra tuition.
- ❖ Young people feel more help could be given to help young people to find courses and employment. Assistance with writing CVs or developing ICT and/or skills were highlighted as key. Furthermore, available funds in the form of college bursaries should be more accessible as not everyone is aware of what they are entitled to financially.

# **CARE LEAVERS AT UNIVERSITY**

- In 2011/12 there were 25 care leavers at university
- In 2012/13 there were a record 37 care leavers studying at university around the country, including 22 first year students. There were 7 graduates in 2012/13.
- In 2013/14 there were 36 care leavers studying at university including 13 first year students.
- In 2014/15 there were 40 care leavers studying at university, including 10 first year students.
- In 2015/16 there were 44 care leavers studying at university, including 15 first year students. Furthermore, 9 graduated in 2016. However, 5 also dropped out of university.
- In 2016/17, there were 37 care leavers studying at university, including 7 first year students.
- In 2017/18 there were

#### COMMENTS:

- There is a good level of Care Leavers at University in each of the last five years showing that Leaving Care support is there for potential students.
- ❖ Young people feel that these figures show good progress, but there should be many more care leavers going to university.
- ❖ Young people also suggested that leaving care and starting university occurs at the same time and this can be a stressful time for the young people involved. Individuals may also be put off the idea of attending university as they may be worried about not having anywhere to live during the holidays.
- ❖ Information for those attending university in 2016/17 is provisional and is subject to change.